# The Coaching Report

by Robert F. Hicks, Ph.D.

This Report is Prepared for:

JOHN PUBLIC B00070



Date Printed: 16 FEBRUARY 2010



Birkman International, Inc.

### **Table of Contents**

Purpose Specific Profile		Page 1
		Page 3
	Communicating With Others	Page 4
	Relating to People Socially	Page 7
	Interacting within Teams	Page 10
	Response to Structure and Change	Page 13
	Making Decisions	Page 16
	Creating Your Ideal Work Environment	Page 18
	Work/Life Balance	Page 20
	Potential Issues	Page 23
	Areas to Explore	Page 26



Date Printed: 16 FEBRUARY 2010



Page: 1 of 29

Birkman International, Inc.

#### **Purpose**

The purpose of the Birkman Coaching Report is to provide you and your coach with a comprehensive assessment for self-management and developmental purposes. This report focuses on behavior within the range of normal human functioning and does not address clinical issues. This information is based on your responses to guestions contained in the Birkman questionnaire and generated from The Birkman Method®

This report should not be depended upon as the only means of evaluating your attributes and areas for development. Nor should it be used as a tool for job selection or pre-employment.

The Coaching Report is designed to:

- 1. Provide a means to increase personal and professional self-awareness.
- 2. Provide information to complement other processes important to coaching, such as the coaching interview process.
- 3. Describe your specific tendencies relative to important interpersonal and task-related activities.
- 4. Provide information to help pinpoint areas that may be current or future liabilities.
- 5. Provide areas to be explored within the coaching process that can be translated into specific coaching goals for you.



Date Printed: 16 FEBRUARY 2010



Birkman International, Inc.

Page: 2 of 29

### **Purpose**

#### **ACTION ITEMS**

What would you like most to get out of the coaching process?

List at least two issues/challenges/learning opportunities you would like to discuss and work on during the coaching process.

Before reading the Coaching Report consider the following areas and rate yourself to determine whether or not each area has been a strength or a possible weakness for you in your past work and personal life experiences. Rate yourself from 1-5, with 5 meaning you feel it is a true strength and 1 meaning you have known issues with this topic.

Communicating with others Relating to people socially Interacting within teams Response to policies, procedures and externally imposed change Making decisions Creating your ideal work environment Work/Life balance



Date Printed: 16 FEBRUARY 2010



Page: 3 of 29

Birkman International, Inc.

### **Specific Profile**

Profiles are valuable because they give us a general sense of who we are and how we behave. They are helpful because we can learn how, with our particular profile, we can interact more effectively with people who have profiles different from us. We have aspects to our personality that are unique to us as individuals, based upon the distinctive environment in which we were raised and aspects of our personality that are present at birth.

In the section that follow, we will define your specific personality in terms of the following areas:

- How You Communicate With Others
- How You Relate to People Socially
- How You Respond to Structure and Change
- How You Interact with Teams
- How You Make Decisions
- Creating Your Ideal Work Environment
- Work-Life Balance
- Potential Issues
- Areas to Explore





Date Printed: 16 FEBRUARY 2010 Coaching Report

Page: 4 of 29

Birkman International, Inc.

### **Communicating With Others**

Communicating with others involves the sensitivity with which we deliver messages to others (and conversely the degree of sensitivity we want in return) and the level of assertiveness we exhibit in challenging others and defending our points of view.

You view your usual behavior as being more straightforward and direct than most people. You have minimal self-conscious feelings about the effect your behavior is having on the other person. Status, titles and position will not interfere with your ability to deliver the message that you believe needs to be sent, even if it is something the other person may not want to hear. Your communication style will be unemotional, candid and matter-of-fact.

When communicating, you prefer that others be open and direct with you. You may become frustrated and impatient if others are indirect and evasive in their communication especially around difficult issues. Your motto is, "If you have something to say, say it!" You prefer that people tackle sensitive or tough issues head on and that they not allow sentiment or personal sensitivities to get in the way. You prefer candor from your superiors and you do not want a situation where another person's position in the organization interferes with your ability to say what needs to be said.

During times of stress or pressure, your usual behavior -- which is a strength -- may intensify, to the degree that, if exhibited during your communications with others, may impede your interpersonal effectiveness. When this happens, you are apt to convey a lack of concern for the esteem of others or for their reactions to what you have to say. You might focus so much on what you think needs to be said, that you are oblivious to social process and communicate in a way that is too direct, blunt and even harsh. In the process, you might become interpersonally detached. This could cause you to be unable to recognize the personal needs and feelings of others.

You describe yourself as more assertive and controlling than the average person. In situations where you are communicating from a position of authority or in personal confrontations, your strength is to influence and convince others to your way of thinking through argument and sheer force of will. In discussions, you prefer to be outspoken and to the point, leaving no doubt as to who is in control or where you stand on issues. It is through such verbal assertiveness that your interpersonal competitiveness comes to the fore.



Date Printed: 16 FEBRUARY 2010 Coaching Report

Page: 5 of 29

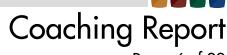
Birkman International, Inc.

You function best in an environment that supports, and even encourages individuals to have forthright discussion of ideas, policies and decisions. You prefer supervision from someone who is direct and honest with you, letting you know what the boundaries are and where you stand. You expect persons in positions of authority to be comfortable when you push back with your own ideas and opinions. Ideally, you expect opportunities to openly discuss and debate matters of personal or professional importance with your peers or direct-reports.

During times of stress or pressure, you are may air your opinions too freely. In the process, you can come across as bossy and domineering. As you become more confrontational, you tend to resist direction from others and may be inclined to engage in an argumentative style of communication. The frustration of dealing with non-confrontational people or a "wishy-washy" boss can bring out the authoritarian side of your personality.



Date Printed: 16 FEBRUARY 2010



Birkman International, Inc.

## Page: 6 of 29

### **Communicating With Others**

#### **ACTION ITEMS**

Are you aware of times when your style of communicating with others has caused a situation to go better than expected? If so, describe that situation and describe why you think your style "worked" in this situation.

Are you aware of times when your style of communicating with others has caused a situation to go less smoothly than expected? If so, describe that situation and describe what you think went wrong. In retrospect, how could it have been handled better?

Has your personal stress behavior sometimes gotten you in trouble? Please describe the situation. Discuss ways to prevent that from happening again.



Date Printed: 16 FEBRUARY 2010 Coaching Report

Page: 7 of 29

Birkman International, Inc.

### Relating to People Socially

Relating to others from a social perspective is determined by how much we like group interaction, how much interpersonal contact we need and to what extent we see emotion or feelings as a significant factor in our relationships.

You view your usual behavior as being far less sociable and outgoing than most people. You will choose to form close personal relationships with a few significant individuals and you are primarily "selectively sociable." Your usual strength is to relate to people more easily on a one-to-one basis than in groups or social settings. Your responses to the questionnaire describe you as being more of a listener than a talker, socially reserved with a quiet demeanor. You are therefore able to be alone and work independently, as well as withstand undue social pressure from your peer group.

Your optimal work environment will mirror your usual behavior. That is, you need to have a significant amount of time on your own or at most, with a few close friends or co-workers, rather than be put into a situation where you have constant social interaction with a wide variety of people or groups. Time alone or with one or two close friends will free you from the pressure of extended social situations.

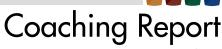
During times of stress, you may withdraw or appear unfriendly and aloof. Too much social interaction, especially when it doesn't include people that you are comfortable with, can create pressure for you. At these times, you're apt to get impatient with other people, ignore them or downplay and discount the importance of social dynamics.

You describe yourself as displaying more warmth and sincerity towards others than most people. This is due, in part, to above average insight into your own feelings as well as the feelings of others. Your responses indicate that you are easy to confide in and will take the time to listen and to help when you are able. People respond to your warmth and are willing to trust and confide in you. You come across to others as caring and involved.

However, your personal needs in this area are more moderate and fall within the average range. You prefer an environment where you will not have to constantly deal with the emotional reactions or personal concerns of others, but one that will still provide you with an outlet for your subjective side. This may include dealing with people on a personal level, such as in a counseling or coaching format, or for a chance to engage in activities that



Date Printed: 16 FEBRUARY 2010



Page: 8 of 29

Birkman International, Inc.

challenge your creativity and imagination. You function effectively in an environment that emphasizes practical, matter-of-fact relationships, but you will not want to be treated in a cold, detached manner.

During times of stress or pressure, you may become sensitive to how you are being treated by others or experience feelings of hopelessness and despair. If this happens, it will be the result of your subjective nature over-reacting. Given your balanced responses in this area, your objective side may also affect your behavior by causing you to become impersonal and demanding. The direction your behavior actually takes under stress or pressure should be explored through reflection and discussion. However, given your self-described behavior, it would not be unexpected if, under constant pressure, you would be inclined to become overly sensitive and allow emotion to affect your judgment.



Date Printed: 16 FEBRUARY 2010 Coaching Report

Birkman International, Inc.

Page: 9 of 29

### **Relating to People Socially**

#### **ACTION ITEMS**

Think of someone who has a very different style from yours when relating to people socially. Do you enjoy being with that person? Why or why not?

What could you learn from that person?

In your current position when would it be beneficial to be a person who is sociable, comfortable in groups and very emotionally engaged? When would it be comfortable to be a person who is more comfortable working alone and less emotionally engaged, and more task-oriented? Which style would be more difficult for you? And, what measures can you take to help you be more productive when this style is needed?



Date Printed: 16 FEBRUARY 2010



Page: 10 of 29

Birkman International, Inc.

### **Interacting within Teams**

How we interact with teams is determined by our level of competitiveness. It is how we channel our competitiveness and how we like to be incentivized. It addresses whether we prefer to be rewarded for our individual effort or for our teamwork. Additionally, our desire for personal independence is also a factor, as it determines how easily we conform to the social constraints required by the process of teamwork.

You describe yourself as more competitive and opportunity-minded than the average person. Your behavior indicates that you enjoy promotional ventures where you are able to receive immediate tangible gain from your efforts. You are resourceful in your dealings with others and are not shy about asking the question, "What's in it for me?" You are likely to be suspicious of those idealistic people who try to project a selfless, team-oriented demeanor. Given your usual behavior, you need an environment that is competitively oriented and emphasizes individual ability over group accomplishment. You neither need nor seem to want to be part of a closely knit team where group loyalty is more valued than personal achievement. You prefer opportunities for immediate rewards or personal advancement.

During times of stress or pressure, you may become even more self-protective in your actions or thoughts. When this happens, you could place too much importance on personal advantage - even at the expense of others. In the process, you are likely to be distrustful of others while you look to maximize opportunistic behavior for short-term tangible gain.

Your self-described behavior indicates that you place an above average emphasis on individuality. Your general behavior is more distinctive and individualistic than most and you are not bound by convention. Since you do not require strong approval from others to justify your thoughts and actions, you can be spontaneous and expressive in team situations and you are not bound by group norms. As expected, your surroundings should offer plenty of opportunity for self-expression and self-determination. You may quickly grow frustrated by the constraints of group work since you need to be free to set your own goals and standards. Freedom from outside controls, real or perceived, is vital to your well-being. You are your own person and not what one would naturally term a conforming member of the team.

During times of stress or pressure, your usual behavior can become more extreme and you may easily overreact to situations that stress convention and rebel against conformity. The



Date Printed: 16 FEBRUARY 2010 Coaching Report

Page: 11 of 29

Birkman International, Inc.

more individualistic you become, the more you are apt to misjudge the thoughts and feelings of other team members who are, by nature, more conventional and team-oriented.



Date Printed: 16 FEBRUARY 2010 Coaching Report Page: 12 of 29

Birkman International, Inc.

## **Interacting within Teams**

#### **ACTION ITEMS**

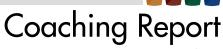
Think of the most productive team of which you have been a part and explain why you think it was productive. Was it because of the leader? The goals? The members?

What characteristics of the team did you admire the most? What bothered you the most?

What team experience did you enjoy participating with the most? What were the characteristics that made it enjoyable? Did those characteristics also cause it to be a successful/productive team?



Date Printed: 16 FEBRUARY 2010



Page: 13 of 29

Birkman International, Inc.

### Response to Structure and Change

Our response to structure and change is determined by our levels of comfort with order and systematic detail. It is also determined by the extent to which we prefer variety in our own schedules or want to introduce change into our environment.

Your concern for the ability to impose structure and order on your activities falls within the moderate range. Your usual approach to tasks will be fairly organized, detailed and systematic - but not overly so. You can be expected to plan and follow a set of well-defined steps in the execution of any task or project and prefer stability and predictability more often than not. As such, you may find some difficulty in shifting your position or departing from the "status quo," but will do so if it is proven that such a change is warranted.

Your optimal work environment will tend to mirror your usual behavior. That is, you will have a desire for situations in which you can plan and execute activities according to familiar methods, but will also want enough flexibility so that the environment does not become rule-bound or the work overly detailed. While you will still prefer not to be in a situation that calls for you to "shoot from the hip" or proceed with less planning and organization than you normally require, your responses suggest that you will adjust to a more flexible approach if necessary. While you can operate comfortably in an environment where there are definite rules and a pre-defined set of systems and procedures, your needs are such that you would rather be given the "big picture" and then left to work out the details on your own.

During times of stress or pressure, you may become more security-minded and risk-averse. This can lead to behavior that is over-controlling and change-resistant. However, since your responses in this fall within the moderate range, you may also swing to the other side of the continuum from time to time. When this occurs, under stress, you might overreact by becoming rebellious toward authority, neglecting important details or leaving things until the last minute.

You describe yourself as having significantly more of a desire for change and variety in your life and daily schedule than most people. As you are much more responsive to your environment than others, you welcome interruption and novelty into your daily activities and like to juggle several tasks at once. A new schedule every day will be fine with you since you will find it tedious to operate on a regular, rigid time table. You are open to starting new things and will be inclined to take on a wide assortment of tasks and duties.



Date Printed: 16 FEBRUARY 2010 Coaching Report

Page: 14 of 29

Birkman International, Inc.

However, your responses indicate that your personal needs in this area fall within the average range. Your preference is for a balance between changes in activity with opportunities for varied work assignments and a situation that favors concentration and some protection from interruptions. When change is imminent, you will need time to anticipate and prepare for it and you will want the opportunity to give input before changes are initiated. In other words, you need less change and variety than your typical day-to-day behavior might indicate.

When you are under pressure, however, you might have difficulty concentrating and become restless and easily distracted. When this happens, you're apt to become anxious for quick results and easily annoyed by delays. In short, your patience will be reduced drastically. When overly stressed, self-discipline may prove difficult. You might start too many projects and have trouble finishing them.



Date Printed: 16 FEBRUARY 2010



Birkman International, Inc.

Page: 15 of 29

### **Response to Structure and Change**

#### **ACTION ITEMS**

Is your current work situation providing you the appropriate amount of structure - are enough procedures and policies in place for you to be productive; or are there too many? Describe the reasons for your answer.

If you are not happy with the amount of structure (whether it is too much or too little), what can you do to rectify the situation?



Date Printed: 16 FEBRUARY 2010



Page: 16 of 29

Birkman International, Inc.

### **Making Decisions**

Our decisions are influenced by many elements. But the core of our decision making is determined by just a few essentials. Our natural pace influences decision making because it determines our self-generated time pressure. The degree to which we rely totally on objective logic or bring in our intuitive side also affects our decisions. And finally, the amount of information we need to have before making a decision and the amount of time to process that information is critical.


Your decision-making style can be categorized as concrete, linear and objective. In your efforts to achieve orderly, practical results, you will think through decisions based on the facts at hand. Your thinking is guided by asking the question, "What will work?" Your attention is on the objective, concrete and material aspects of the decision. Usually, intuition or subjectivity will take a back seat to your rational thinking process - except where you have a vast amount of experience. At these times, your professional instinct may come into play as a substitute for intuition. While you may use abstract theories and concepts in your thinking process, ultimately you will focus on the pragmatic implications of your decisions. Feelings will generally have little impact, since your decisions tend to be inductive and empirical in nature.

You generally make decisions concerning routine matters rather quickly, but on matters of personal and professional importance you will take a more thoughtful and reflective approach. You are able to see many shades of gray and are inclined to consider the subtler sides of an issue. To others, you will appear to be nicely balanced in your ability to make well-considered, thoughtful decisions, grasp relevant issues and come to a conclusion rather quickly.

Your decision-making functions best in an environment where you feel you have plenty of time to make up your mind. Compared to most people, you prefer an environment where there is little pressure to make decisions quickly or to decide with less information than you deem necessary. You seek assurance that you are making the right decision by having the opportunity to gather advice from a variety of sources - including other people. Under pressure, concerned about making the right decision, you may become indecisive or edgy due to worry over making mistakes. When stressed, you may procrastinate on decisions because of a tendency to over collect data or to over-process information. This can, at times, lead to "analysis-paralysis".



Date Printed: 16 FEBRUARY 2010



Page: 17 of 29

Birkman International, Inc.

### **Making Decisions**

#### **ACTION ITEMS**

Based on your Coaching Report results, does your decision-making style seem to align itself with what is required in your current position? Discuss a time your decision-making style truly helped you in a situation. Why did it work for you, what were the benefits? Discuss a time your decision-making style was a hindrance for you. Why didn't it work, and what were the consequences? Can you identify someone you could rely on to help when a different style is needed?



Date Printed: 16 FEBRUARY 2010



Birkman International, Inc.

### **Creating Your Ideal Work Environment**

Effective careers are built on a combination of three factors:

- 1. An intrinsic interest in what you are doing
- 2. Knowledge and competencies necessary to perform effectively
- 3. Taking advantage of opportunities that are presented to you

One way that you can create proper alignment within your job/career comes through understanding how similar you are in motivation and style to people that have found success in specific job categories.

Your information suggests that the following environmental components are very important to your success and satisfaction within your career. You will align best in environments that are characterized by:

- The opportunity to read and do research, as well as persuade others, using logical arguments and a flexible approach.
- Opportunity for hands-on tasks or activities, especially when performed in outdoor environments, with tangible results that require direct, assertive and knowledgeable communication. An environment that emphasizes action over thought.
- Tangible tasks that require direct, practical communication а style.
- A subtle communication style, attention to detail and a predictable environment where there is a minimum of unexpected change or interruption.
- A flexible environment that would give you the opportunity to express yourself and to be creative, including the time to read or write.



Date Printed: 16 FEBRUARY 2010



Page: 19 of 29

Birkman International, Inc.


### **Creating Your Ideal Work Environment**

#### **ACTION ITEMS**

Consider each point mentioned in the Coaching Report and identify which characteristics are present in your current position. Which ones are not? What can be done to create more of a work environment that would fit your Ideal? If you cannot change your work environment to make it a better fit, what can be done outside your work life that could meet some of these needs on a personal level?



Date Printed: 16 FEBRUARY 2010



Page: 20 of 29

Birkman International, Inc.

#### Work/Life Balance

Your personal profile indicates that you are at risk for work/life balance issues. Your answers to the questionnaire indicate the following:

You have a physically active nature and an above average amount of restless energy combined with a strong psychological need to stay busy with a variety of activities.

Under stress you are prone to become impatient and edgy, and therefore want to act on impulses and may waste energy.

Your results also indicate that your drive to achieve on a personal level may cause you to measure your sense of self-esteem in terms of task accomplishment, contributing to a heightened personal investment in what you do.

However, to determine whether or not they are adversely impacting your life, answer the following questions. The more affirmative answers there are, the more likely it is that work/life balance issues are becoming a problem.

- 1. I find myself spending more and more time on work-related projects.
- 2. I often feel I don't have any time for myself - or for my family and friends.
- 3. No matter what I do, it seems that often every minute of every day is always scheduled for something.
- 4. Sometimes I feel as if I've lost sight of who I am and why I choose this job/career.
- 5. I can't remember the last time I was able to find the time to take a day off to do something fun - something just for me.
- I feel stressed out most of the time. 6.
- 7. I can't even remember the last time I used all my allotted vacation and personal days.
- It sometimes feels as though I never even have a chance to catch my breath before I have to move on to the next project/crisis.
- 9. I can't remember the last time I read - and finished - a book that I was reading purely for pleasure.
- 10. I wish I had more time for some outside interests and hobbies, but I simply don't.
- 11. I often feel exhausted even early in the week.
- 12. I can't remember the last time I went to the movies, enjoyed a hobby, or attended some cultural event.



Date Printed: 16 FEBRUARY 2010



Page: 21 of 29

#### Birkman International, Inc.

- 13. I mostly do what I do because so many people (children, partners, parents) depend on me for support.
- 14. I've missed many of my family's important events because of work-related time pressure and responsibilities.
- 15. I almost always bring work home with me.



Date Printed: 16 FEBRUARY 2010



Page: 22 of 29

Birkman International, Inc.

#### Work/Life Balance

#### **ACTION ITEMS**

Consider your responses to the questions listed in this section. Do you currently feel that your Work/Life Balance is in danger? Identify 2 or 3 areas you can immediately work on to help you better handle the balance. State two action steps you will take to initiate this change.



Date Printed: 16 FEBRUARY 2010 Coaching Report

Page: 23 of 29

Birkman International, Inc.

#### **Potential Issues**

Strong needs and expectations can be a motivator and can direct our behavior. When we deal with those who have similar needs or expectations, we are more likely to operate easily and in harmony. However, when we must interact on a regular basis with those whose worldview and personal needs are quite different from ours, it will take understanding and patience to be effective. At the same time, it is these people that can best bring balance to what we do and help us become well-rounded human beings. Based upon your responses, the issues listed below may present challenges to you because of the specific nature of your needs.

Dealing with those who are sensitive to how they are dealt with, who prefer to initiate by suggestion and who respect status as part of the communication process.

You prefer that others communicate with you in a direct and straightforward manner. You value the ability of others to be brief and concise with their messages. When you interact who those who are sensitive to the communication and who value supportiveness, it may lead to frustration as the message may appear evasive. You will be more effective if you allow a little more time in your dealings with them. This allows them to feel that they can fully explain their thoughts and actions. It will also help if you express appreciation for their efforts when it is due.

Dealing with those who are motivated by team effort, social interaction and who value outgoing and extroverted activities.

Although you prefer to work in an environment that has minimal social demands and that is independent of group constraints, it is helpful for you to remember that your low need in this area may cause you to be perceived as too independent in your thinking and behavior or too solitary in your work approach. When working with others, you may need to make an extra effort to work as part of a team or become part of the group, otherwise your natural detachment can send the wrong message. If others see you as hard to approach or aloof, they may find it difficult to interpret your behavior or know how to respond to you.

Dealing with those who are less assertive, who prefer pleasant, agreeable relationships rather than argument and debate.

Although you prefer an environment where you can openly debate and argue your position, your naturally assertive style may cause others to perceive you as argumentative or as provoking debate just to challenge. You may need to exercise care when your verbal aggressiveness takes over. It will help if you remember to moderate your style to sound more like a friendly discussion than a confrontation. Additionally, giving others an opportunity to speak their mind without interruption and resisting impulsive remarks will go a long way in softening your approach.



Date Printed: 16 FEBRUARY 2010



Page: 24 of 29 Birkman International, Inc.

Dealing with those who are not as personally competitive or motivated by personal gain.

You, by nature, seek advantage, are competitive and quick to seize opportunities for personal gain. Others may see you as being too independent, self-serving or too purely motivated by "what's in it for you". You may be more effective with these people if you realize that they may view your actions as overly aggressive and self-serving. Cooperation, rather than personal achievement, may significantly benefit you if you can see the value in it. It will help you to remember that short-term gain might need to be sacrificed at times in order to achieve long-term benefits.

Dealing with those who value rules and procedures, cling to the familiar and traditional and who stress uniformity and stability.

You are, by nature, individualistic, prefer independent action and want freedom from external constraints and conventional thinking. You are apt to be more effective with these people if you realize that they may view your actions as too individualistic and not sufficiently respectful of rules and procedures. It helps to be aware that their more restrained approach can balance your non-conforming tendencies. Working within organizational constraints and not automatically abandoning traditional methods and procedures is an approach you may find worthwhile to develop.

Dealing with people who are fast decision-makers, take immediate action or make quick judgment calls.

Your tendency is to think about the future impact of present decisions, take into account a great deal of information, and build on the input of others. When you encounter people who at the opposite end of the decision-making scale, you will potentially see them as overly hasty, unduly frustrated by ambiguity or delay and impetuous because they don't adequately consider possibilities for future consequences. You may be more effective if you give such people concrete time frames in which decisions will be made. When the situation demands it, you can increase your flexibility if you rely upon these people to help you make decisions more quickly.



Date Printed: 16 FEBRUARY 2010



Birkman International, Inc.

Page: 25 of 29

#### **Potential Issues**

#### **ACTION ITEMS**

For each of the areas listed, identify how the issue has manifested itself in your past list at least one specific example for each area.

If you feel you have already taken some corrective measures on these issues because of previous work experience, list the effective measures you have taken.

Identify someone in your environment who seems to have a very different "world view" from you. Discuss some of the experiences you have had with this person; and, based on the information in this section, identify ways you could have handled the situation better knowing what you now know about yourself and your perspective versus others' perspectives.



Date Printed: 16 FEBRUARY 2010



Page: 26 of 29

Birkman International, Inc.

### **Areas to Explore**

Our "usual" behavior is the behavior we exhibit when we are not in stress and when we do not have to respond to environmental demands that require specific behaviors which differ from our natural style. Our usual style has been learned over time and represents our perception of what it takes to be productive or effective in our interpersonal interactions and in meeting task requirements. In a very real sense, these behaviors represent our behavioral strengths.

While we can be effective when operating from our strengths, it is these same strengths that can be potential weaknesses when we are under pressure or in stress. Given your stress scores, the following areas should be explored to determine whether they have, or could, create problems for you:

- Stress of Interpersonal Relations
- Stress of Dealing with Schedules or Details
- Stress of Handling Conflict
- Stress of Making Decisions

#### Stress of Interpersonal Relations

Based upon your responses in this area, when under stress or pressure you may begin to:

- Become inconsiderate in personal relationships.
- Become blunt or overly direct with people even over little issues.
- Turn a "cold shoulder" to people who seem to need your approval.
- Devalue the importance of group opinion or group interaction stay on the fringe or keep to yourself.
- Withdraw from others and ignore the value of keeping them informed, involved and committed to shared tasks.
- Appear unfriendly, ignore casual conversation and avoid or not initiate social interaction.



Date Printed: 16 FEBRUARY 2010



Page: 27 of 29 Birkman International, Inc.

#### Stress of Dealing with Schedules or Details

Based upon your responses in this area, when under stress or pressure you may begin to:

- Have difficulty concentrating, become restless and easily distracted.
- Start things but not finish them, have trouble exercising self-discipline.
- Become annoyed by delays or roadblocks.

#### **Stress of Handling Conflict**

Based upon your responses in this area, when under stress or pressure you may begin to:

- Violate rules and conventions just to express your independence.
- Resist control by others over insignificant issues.
- Become so individualistic or rebellious that you misjudge the needs and feelings of others.

#### **Stress of Making Decisions**

Your responses do not suggest that this is an area of significant concern for you.



Date Printed: 16 FEBRUARY 2010



Birkman International, Inc.

### Page: 28 of 29

#### **Areas to Explore**

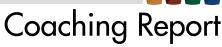
#### **ACTION ITEMS**

Consider each of the areas listed in this section and determine how they are affecting you in your life. Rate them from least important (not affecting much in your life currently) to most important (currently a big issue for you). For the areas that are currently affecting your life, identify examples of how these behaviors have been strengths for you and when they have turned negative? Try to determine what was different between the situations that worked for you and the ones that didn't. How could you have behaved differently to make the negative situation more positive?

This exercise should be repeated approximately every six months since different areas may cause trouble at different times. At one point in your life one area may be having a large negative effect, and at others this same area will seemingly be going smoothly.



Date Printed: 16 FEBRUARY 2010



Page: 29 of 29

Birkman International, Inc.

### **Summary**

#### **ACTION ITEMS**

Look over your comments from each section. Create a separate document listing all action items discussed. Determine a reasonable expectation regarding when to re-evaluate yourself on each item. Document the re-evaluation date beside each item.

Make sure you complete the process by re-evaluating yourself at each given date. Remember, this is a life long process and the work you have done here should be repeated on a regular basis.